### Using an Investment Prospectus to Promote Development Initiatives in Opportunity Zones

### PREFACE

- Definition of Opportunity Zones
- Benefits and Incentives
- Selection (2017-18)
- Policy Timeline to 2026/2028
- Investor Pool and Priorities
- Collaboration with HBCUs

### AAMU OPPORTUNITY ZONE INNOVATION DISTRICT PROSPECTUS

### **CONCLUSION** – Lessons Learned and Prospects

ECONOMIC INNOVATION GROUP

### Mississippi Opportunity Zones

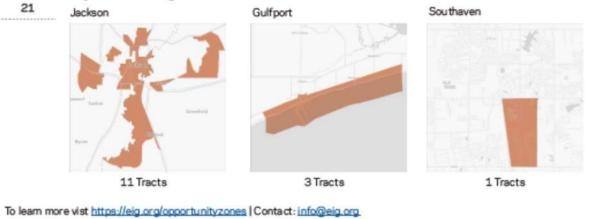


#### Congressional districts with largest number of zones

Representative	District	Party	Zones
Thompson, Bennie G.	MS-02	D	29
Palazzo, Steven M.	MS-04	R	26
Kelly, Trent	MS-01	R	24
Guest, Michael	MS-03	R	21

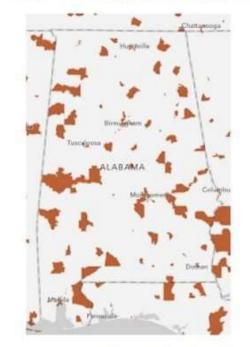
TTEN	Opportur Zone Res Zone Job Zone Bus				57 Me	Metro 7% tro 3%	
	8	-	0		0	Â	%
	Minority Population	Poverty Rate	Average MFI*	Bachelor's Degree+	Adults Not Working	Housing Vacancy	Rent Burdened
Mississippi	43%	21%	\$52,700	21%	34%	12%	50%
Mississippi Opportunity Zones	53%	28%	\$43,000	21%	36%	14%	54%

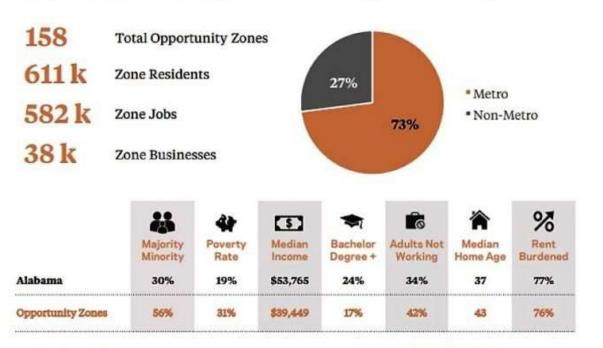
#### Major areas with largest number of zones



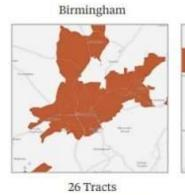
## Alabama Opportunity Zones







#### Major Cities with the Largest Number of Zones





14 Tracts



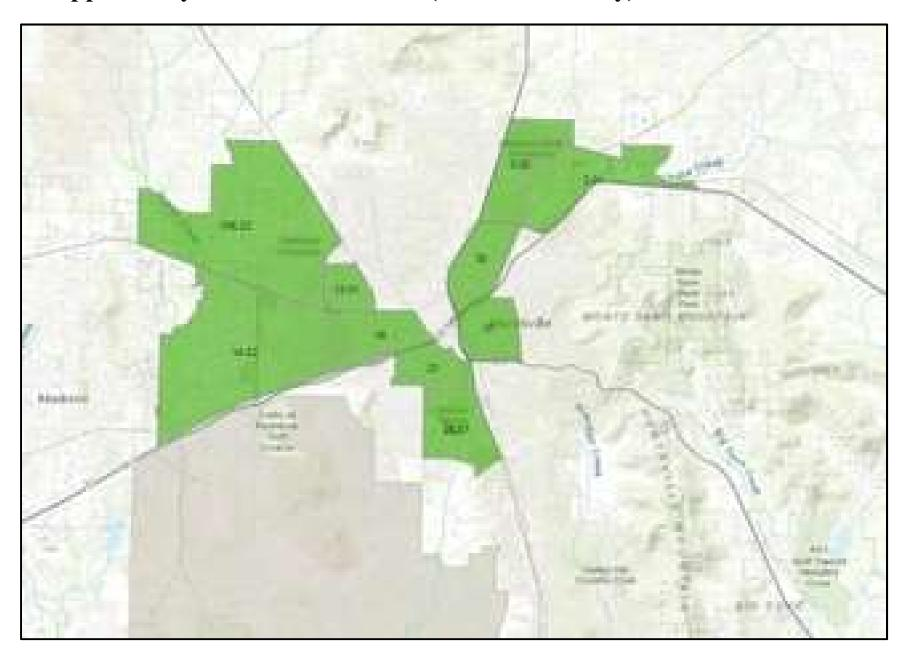


#### 12 Tracts

#### Congressional Districts with the Largest Number of Zones

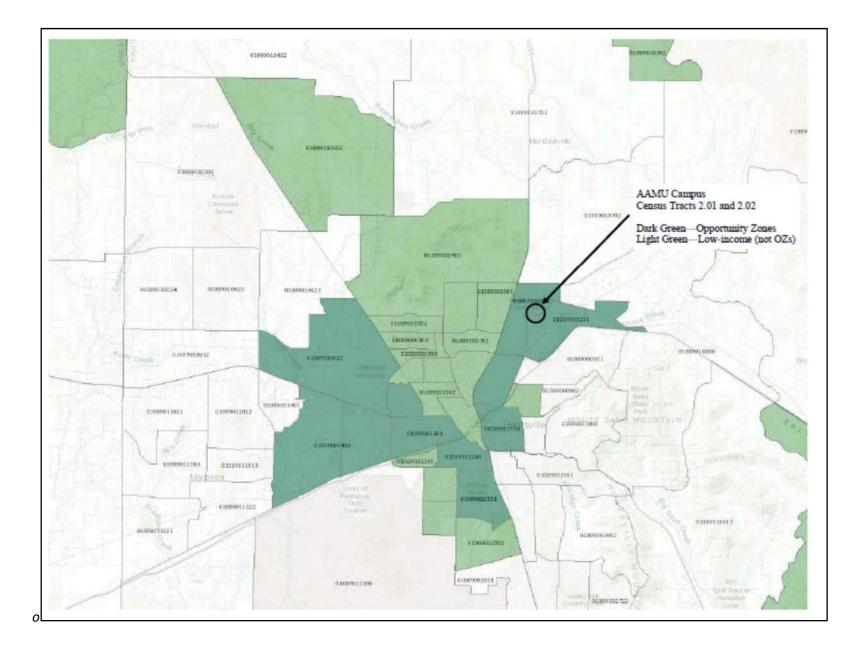
Representative	District	Party	Zones	
Terri A. Sewell	AL-7	D	44	
Martha Roby	AL-2	R	25	
Bradley Byrne	AL-1	R	24	
Mike Rogers	AL-3	R	22	
Mo Brooks	AL-5	R	17	

To learn more, visit eig.org/opportunityzones // Contact: info@eig.org



### **Opportunity Zones in Huntsville (Madison County) – 10 Census Tracts**

### **Opportunity Zones and Low-Income Census Tracts**



# LOUISVILLE OPPORTUNITY ZONE PROSPECTUS

A Platform for Action

Prepared by NEW LOCALISM ADVISORS in collaboration with THE CITY OF LOUISVILLE

Aproject of ACCELERATOR FOR AMERICA

October 2018

#### ACCELERATOR E AMERICA

### **INVESTMENT PROSPECTUSES**

Our investment prospectus tool is designed to help cities attract investments that actually create opportunity in Opportunity Zones. Since we launched the tool in June 2018, 44 cities have worked with us to complete their own investment prospectuses.

